

DATA SHIEFT

Lens Part No: OPLLS0126C

LED: SEOUL Z5M0



www.opticsindia.com





Contents

- 1. Lens Details, Usage & Maintenance
- 2. LED Source Details
- 3. Simulation Tool Details
- 4. Plots and Results
- 5. Lens Drawing And Package Specification
- 6. Contact Details

www.opticsindia.com





Lens Details, Usage & Maintenance

	SL.No	Parameter	Specification	
1.		Lens Material	Polycarbonate	
	2.	Lens Dimensions $(L \times W \times H)$	70 x 60 x 660mm	
3.		Operating Temperature (T_{Opt})	-40 to +120° C	
	4.	Lighting Application	Street Light	

1. If necessary, clean Lenses with mild soap, water and soft cloth.

2. Never use any commercial cleaning solvents on Lenses, like alcohol.

3. Please handle or install Lenses with wearing gloves, skin oil may damage Lens or its

Optical Characteristic.

Note: Simulation carried out by coupling 9 in 1 street light lens with SEOUL Z5M0 LED.

www.opticsindia.com



LED Source Details

SL.No	Parameter	Specification	
1.	Lamp	Z5M0	
2.	LED Manufacture	SEOUL	
3.	LED Forward Current	350 mA	
4.	LED Forward Voltage	3.1 V	
5.	LED Viewing Angle	1200	
6. Number of Sources		9	
7. Simulation Tool		Trace-Pro	

Simulation Tool : Trace-Pro

Trace-Pro is Award-Winning Opto-Mechanical software developed by 'Lamda Research Corporation'USA, under SBIR grant from NASA.

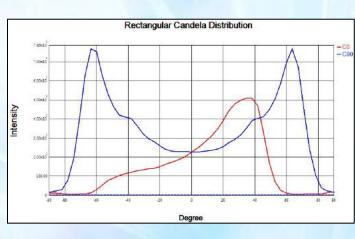
It combines design, ray tracing, analysis, optimization methods to solve a wide variety of new problems in illumination design.

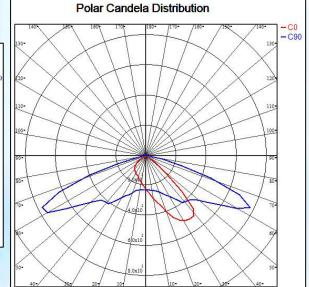
It provides advanced tools for designing medical devices, illumination, display back lights, light pipes, automotive lighting and many other applications.



Plots and Results

Intensity Distribution Plots:





S. No	Parameter	Spread	Throw
1.	FWHM Angle	143°	54°
2.	FWTM Angle	152°	109°
3.	Efficiency	89% 0.65	
4.	cd/lm		

Note:

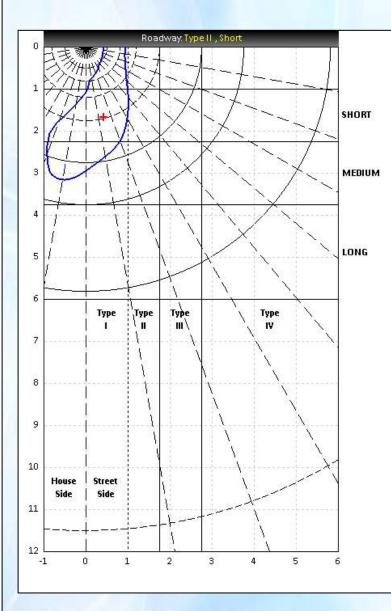
FWHM angle -Full Width Half Maximum angle (Beam angle at 50% of the maximum Intensity)

FWTM angle - Full Width Tenth Maximum angle (Beam angle at 10% of the maximum Intensity)

www.opticsindia.com



Roadway Classification:

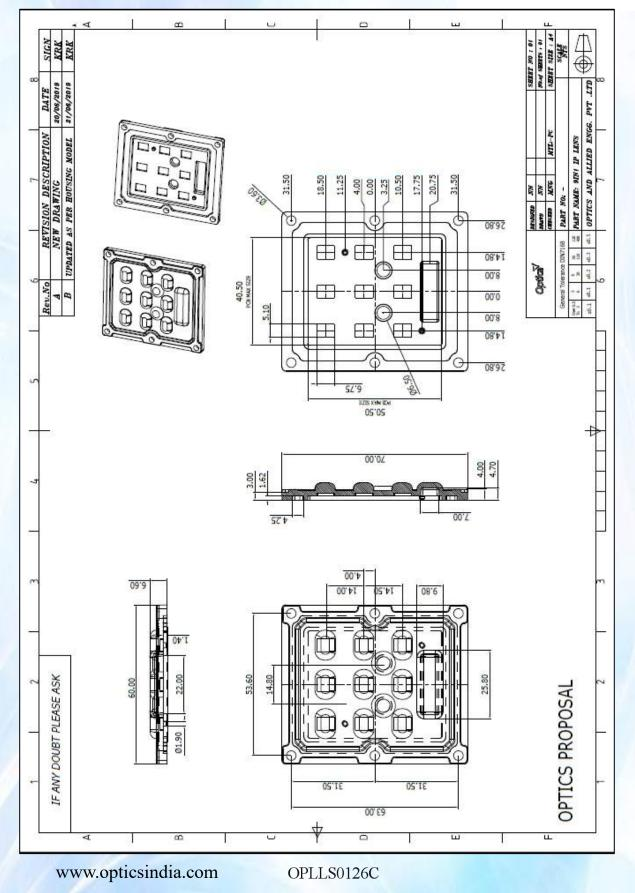


Koadv	Roadway Analysis:		
BOOM ANGLE	DISTRIBUTION TYPE		
0°	II SHORT		
5°	II SHORT		
10°	II SHORT		
15°	III SHORT		

Doodwoy Analysis.

Lens Drawing:





7

"We Are Ready To Lead You Into The Future Of Optics"

- Our Components of high efficiency, are easy to mount and compact in size.
- Any flow lines on the external surface of the lens are acceptable if the optical characteristics are not affected.
- We are incredibly responsive to your requests and value your questions.



GET IN TOUCH WITH US

Optics & Allied Engg. Pvt. Ltd. No. 9Q, 1st Phase, Jigani Link Road, Bommasandra Industrial Area, Bangalore-560099, INDIA Tel: +91-80-4113 4421 Email: sales@opticsindia.com

www.opticsindia.com