

DATA SHIEFT

Lens Part No: OPLLC0136

LED: OSRAM DURIS S8



www.opticsindia.com





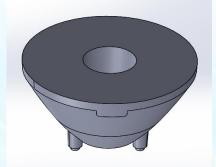
Contents

- 1. Lens Details, Usage & Maintenance
- 2. LED Source Details
- 3. Simulation Tool Details
- 4. Plots and Results
- 5. Lens Drawing And Package Specification
- 6. Contact Details

www.opticsindia.com







Lens Details, Usage & Maintenance

SL.No	Parameter	Specification
1.	Lens Material	PMMA
2.	Lens Dimensions $(D \times H)$	35.19 X 22.01 mm
3.	Operating Temperature (T_{Opt})	-40 to $+70^{\circ}$ C
4.	Lighting Application	Down Light

1. If necessary, clean Lenses with mild soap, water and soft cloth.

2. Never use any commercial cleaning solvents on Lenses, like alcohol.

3. Please handle or install Lenses with wearing gloves, skin oil may damage Lens or its Optical Characteristic.

Note: Simulation carried out by coupling single Downlight lens with OSRAM

DURIS S8 LED.

www.opticsindia.com



LED Source Details

SL.No	Parameter	Specification
1.	Lamp	DURIS S8
2.	LED Manufacture	OSRAM
3.	LED Forward Current	600 mA
4.	LED Forward Voltage	6.2 V
5.	LED Viewing Angle	1200
6.	Number of Sources	1
7.	Simulation Tool	Trace-Pro

Simulation Tool : Trace-Pro

Trace-Pro is Award-Winning Opto-Mechanical software developed by 'Lamda Research Corporation'USA, under SBIR grant from NASA.

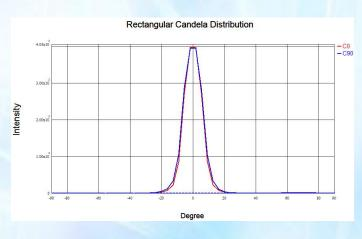
It combines design, ray tracing, analysis, optimization methods to solve a wide variety of new problems in illumination design.

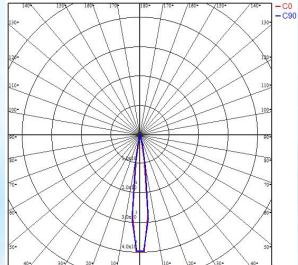
It provides advanced tools for designing medical devices, illumination, display back lights, light pipes, automotive lighting and many other applications.



Plots and Results

Intensity Distribution Plots:





Polar Candela Distribution

S. No	Parameter	Beam Angle
1.	FWHM Angle	13.5
2.	FWTM Angle	23.7
3.	Efficiency	91.2%
4.	cd/lm	14

Note:

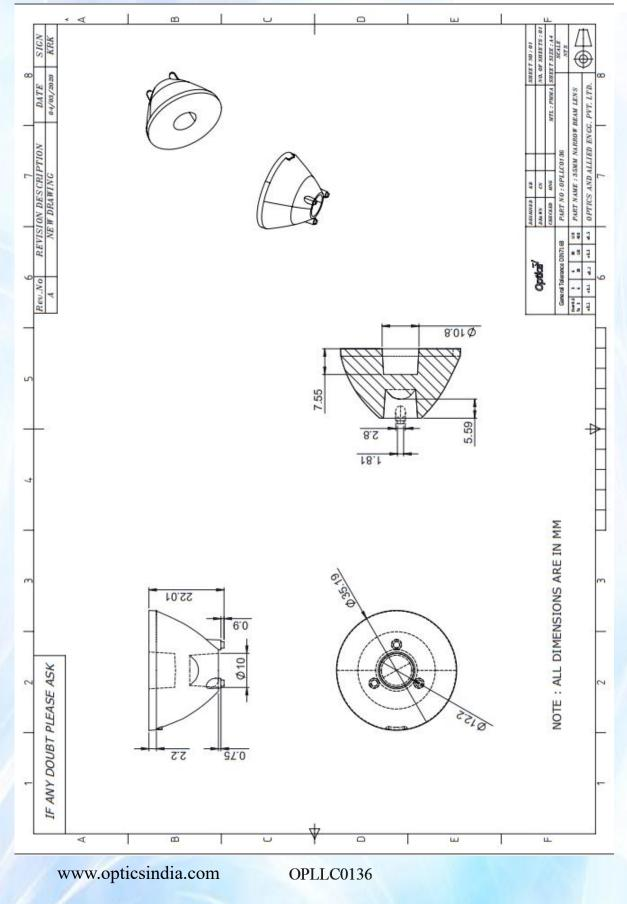
FWHM angle -Full Width Half Maximum angle (Beam angle at 50% of the maximum Intensity)

FWTM angle - Full Width Tenth Maximum angle (Beam angle at 10% of the maximum Intensity)

www.opticsindia.com

Lens Drawing:





6

"We Are Ready To Lead You Into The Future Of Optics"

- Our Components of high efficiency, are easy to mount and compact in size.
- Any flow lines on the external surface of the lens are acceptable if the optical characteristics are not affected.
- We are incredibly responsive to your requests and value your questions.



GET IN TOUCH WITH US

Optics & Allied Engg. Pvt. Ltd. No. 9Q, 1st Phase, Jigani Link Road, Bommasandra Industrial Area, Bangalore-560099, INDIA Tel: +91-80-4113 4421 Email: sales@opticsindia.com

www.opticsindia.com